

Product data sheet

Angle valve with soft-pump function Series 292, DN 160 (ID 6'') Ordering No. 29244-QA31-0001

Description

Flange		ISO-K 160
Actuator		with solenoid valve without position indicator
	– Main – Softpump	Pneumatic, single acting with closing spring Pneumatic, single acting with closing spring
Feedthrough	– Main – Softpump	Shaft feedthrough Bellows
Technical data		
Leak rate (static)	Valve bodyValve seat	< 1 · 10 ⁻⁹ mbar Is ⁻¹ < 1 · 10 ⁻⁹ mbar Is ⁻¹
Pressure range		$1 \cdot 10^{-7}$ mbar to 2 bar (abs)
Differential pressure on the plate	 In opening direction In closing direction 	≤ 1.2 bar ≤ 2 bar
Differential pressure at opening		\leq 1 bar [1 bar with reduced number of cycles]
Conductance (molecular flow)		1000 ls ⁻¹
Actuation time main	 Closing Opening 	≤ 1.5 sec. ≤ 1.5 sec.
Actuation time softpump	ClosingOpening	≤ 0.2 sec. ≤ 0.2 sec.
Cycles until first service (Tmax 80°C, under clean conditions)	– Main – Softpump	1 million 3 million
Temperature (Maximum values: depending on operating conditions and sealing materials)	 Valve body Actuator Solenoid valve 	≤ 150 °C ≤ 120 °C ≤ 50 °C
Material	 Body main Body softpump Actuator Plate main Plate soft Feedthrough main Feedthrough soft Spring Snap ring for axle 	Aluminum (EN AC-42000) Aluminum (EN AW-6060) Aluminum Aluminum (EN AW 6082) AISI 316L (1.4404) Aluminum (EN AW 6082) AISI 316L (1.4404, 1.4435), AISI 316 Ti (1.4571) AISI 301 (1.4310) AISI 301 (1.4310)
Seal	 Bonnet O-ring Plate O-ring Feedthrough O-ring Actuator O-ring 	FKM (Viton®) FKM (Viton®) FKM (Viton®) FKM (Viton®)
Weight		16.5 kg / 36 lbs
Mounting position		any

Created by: LIN	Release date: 19.02.2015	1/3
Modified by:	Release date:	604146EC



Product data sheet

Angle valve with soft-pump function Series 292, DN 160 (ID 6") Ordering No. 29244-QA31-0001

Volume of pneumatic actuator	– N – S
Compressed air min. – max. overpressure	– N – S
Compressed air connection	– N – S
Behavior in case of compressed air pressure drop	- \ - \

Behavior in case of power failure

_	Main
_	Softpump

- Main
- Softpump
- Main
- Softpump
- Valve closed
- Valve opened
- During actuation
- Valve closed
- Valve opened
- During actuation

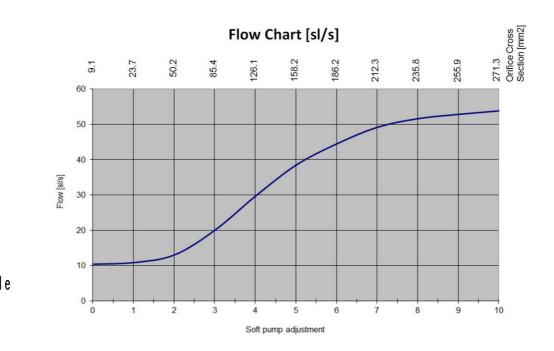
0.65 | / 0.023 ft3 0.011 | / 0.0004 ft3

4.5 – 7 bar / 65 – 102 psi 4 – 8 bar / 58 – 115 psi

G¹/₈" female M5 (10-32 UNF suitable)

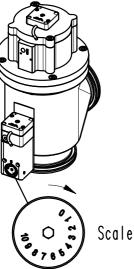
Valve remains closed and leaktight Valve closes leaktight Valve closes leaktight

Valve remains closed and leaktight Valve closes leaktight Valve closes leaktight



Created by: LIN	Release date: 19.02.2015	2/3
Modified by:	Release date:	604146EC

Conductance diagram





Product data sheet Angle valve with soft-pump function Series 292, DN 160 (ID 6") Ordering No. 29244-QA31-0001

Electrical connection

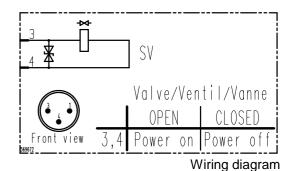
Solenoid valve Main

Туре Voltage Connection type Additional feature

3/2 way See label on solenoid

plug, male M8x1

LED orange; overvoltage protection; adjustable emergency operation; silencer



Solenoid valve Soft

Туре Voltage

Connector

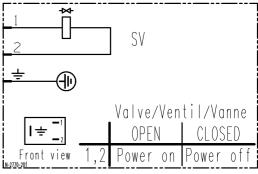
Cable

3/2-way

See label on solenoid

Rectangle plug, Type B (DIN standard)

Ø6 – 8 mm



Wiring diagram

Created by: LIN Modified by:	Release date: 19.02.2015	3/3
Modified by.	Release date:	604146EC